

#### **EMAIL US YOUR:**

- 1 SHAPE & DIMENSION
- 2 GLASS TYPE, TINT & THICKNESS
- 3 EDGEWORK

Let us know if you need:
Tempered safety glass?
Corner treatments?
Holes drilled?
Internal cutouts or notches?

Tempered glass is considered safety glass and has been heat strengthened so that it is stronger than regular glass. It is used on shelves, outdoor furniture, showers, pedestal tables, railings, and some fireplaces. Tempered glass breaks into many small pieces when broken and usually never cracks.



1

### SHAPE & DIMENSIONS

### **COMMON SHAPES STANDARD** Right Triangle Circle/Diameter Pentagon Square Rectangle Triangle Oval Hexagon Racetrack Oval Trapezoid Octagon **IRREGULAR** Parallelogram Semi-circle

Irregular/Other
Please send drawing

Quarter Round

Rake Off-Square



2

# GLASS TYPE, TINT & THICKNESS

2mm	Picture frames – small Antique furniture Very old windows	Clear, Non-glare, Museum (UV)
3mm	Picture frames – large Cabinetry Window glass	Clear, Mirror, Pin Head, Factrolite, Starphire, Rain Drops, Seedy, Water
4mm	Picture frames – large Cabinetry Window glass	Clear, Arctic, Artique, Bamboo, Baroque, Cord, Delta Frost, Granite, Krinkle, Narrow Reed, Satin Etch, Pin Head, Pin Reed
5mm	Table Tops – small Wall Mirrors Framed Mirrors Window glass	Clear, Grey, Bronze, Pin Head, Rain, Factrolite, Glue Chip, Mirror
6mm	Floating Shelves – small Table and desk tops – large Window glass	Clear, Satin Etch, Grey, Bronze, Dark Grey, Starphire
6mm	Sidelites, transoms, doors and canopies	Clear Laminate 015/030, Diffused White Laminate 015/030, Georgia Polished Wire (GPW), Clear, Satin Etch, Grey, Bronze, Dark Grey, Starphire
10mm	Floating Shelves – large Pedestal Tables	Clear, Satin Etch, Starphire, Rain

12mm Floating Shelves – large

Pedestal Tables Shower Glass

**Shower Glass** 

Clear, Satin Etch, Starphire



# 3

### **EDGEWORK**

#### **ARRISSED**

Lightly sanded to remove any sharpness



#### **GROUND**

Sanded to smooth finish




#### **POLISHED**

Small chamfers on the edges, shiny, glossy, finish



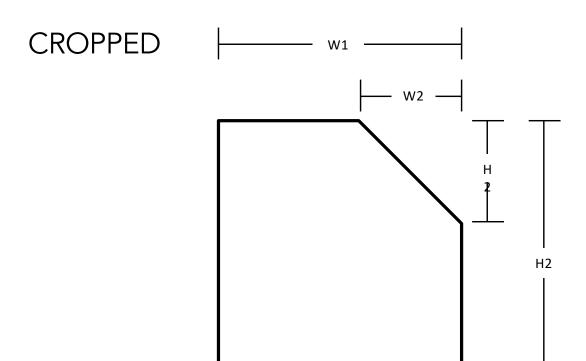
#### **BEVELLED**

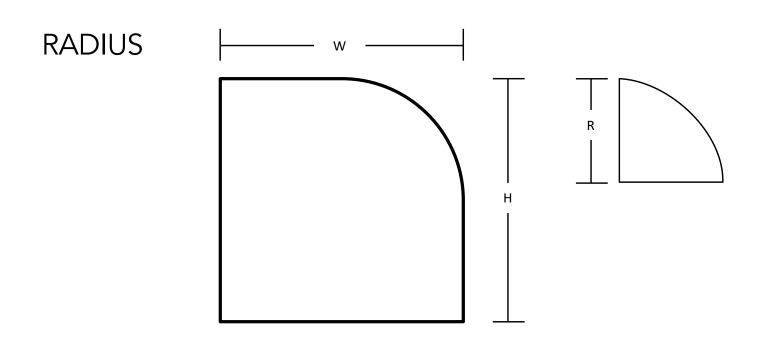
 $\frac{1}{4}$ " to 1- $\frac{1}{4}$ " chamfers on the edges, shiny, glossy finish



### **CORNER TREATMENT**





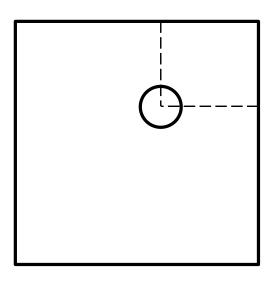


### **HOLES & NOTCHES**



**HOLES** 

1/4" to 4" in diameter Provide dimensions to the centre of hole



NOTCHES Provide dimensions

